Rekstur markaðar
Febrúar 2015

Kerfisstjórn og markaður

LANDSNET

Jöfnunarorkuverð [kr/MWst]

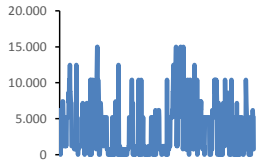

Meðalverð:	3372
Hæsta verð:	15000
Lægsta verð:	0
Hlutfall upp-verðs:	40,8%
Hlutfall nið-verðs:	59,2%

Reglunarafl [MW]

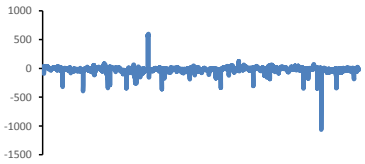

Meðalgildi:	-15
Hæsta gildi:	598
Lægsta gildi:	-1.066
Hlutfall uppr:	30,43%
Hlutfall niður:	69,57%

Innmötun

Orkuflutn. [GWst]	1.466,9
Meðaltal [MW]:	2.182,9
Hámark [MW]:	2.300,9
Lágmark [MW]:	2.019,2



Flutningstöp

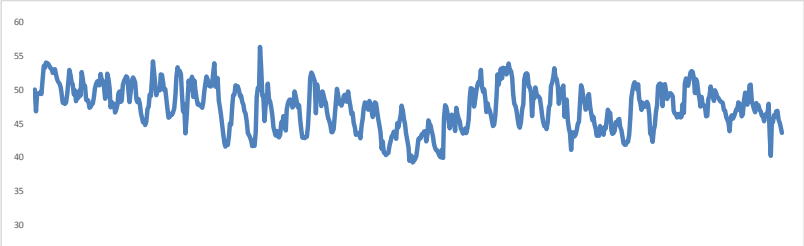

Heildartöp [GWst]:	31,93
Tapahlutfall af innmötun	2,2%
Hámark tapa [MW]:	56,35
Lágmark tapa [MW]:	39,26
Grunntöp [MW]:	40,00
Pöntuð viðbótartöp [GWst]:	5,35
Nýtt af viðbótartöpum ársfj. mán.:	35,7%
Nýtt af viðbótartöpum ársfj. heild:	66,1%
Frávik frá pöntun:	5,2%

Flutt orka

Forgangsorka dreifiveitur

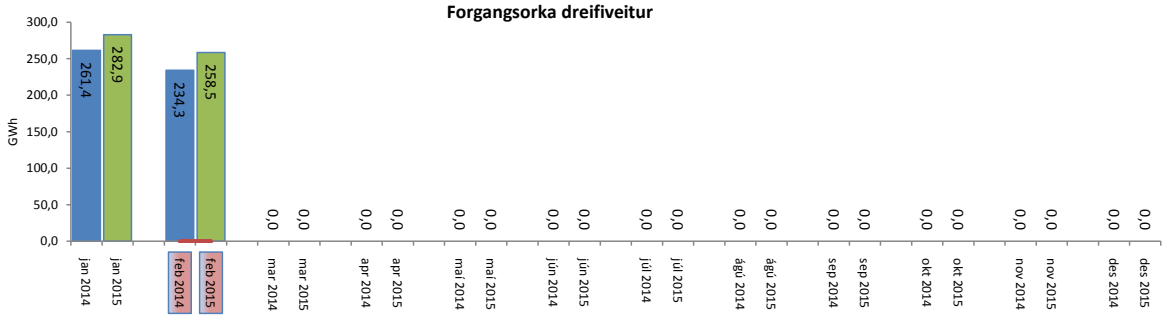

Skerðanlegorka dreifiveitur

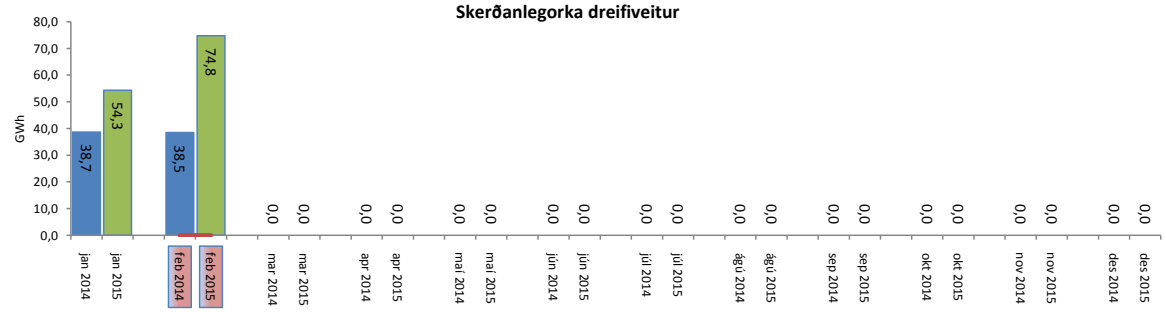
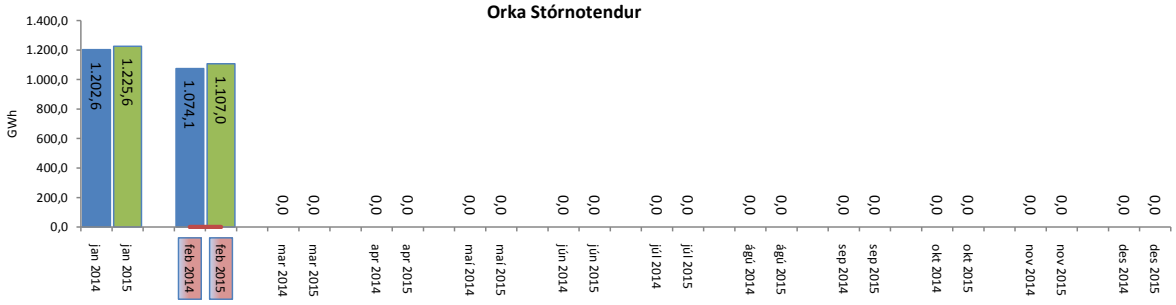
Orka Stórnotendur